

Michael S. (Mickey) Fulp Contact@MercenaryGeologist.com

www.MercenaryGeologist.com www.MercenaryGeologist.asia MercenaryGeologist.FM Twitter: @mercenarygeo



Disclaimer

I am not a certified financial analyst, broker, or professional qualified to offer investment advice. Nothing in a technical report, commentary, interview, presentation, this website, and other content constitutes or can be construed as investment advice or an offer or solicitation to buy or sell stock. Information is obtained from research of public documents and content available on the company's website, regulatory filings, various stock exchange websites, and stock information services, through discussions with company representatives, agents, other professionals and investors, and field visits. While the information is believed to be accurate and reliable, it is not guaranteed or implied to be so. The information may not be complete or correct; it is provided in good faith but without any legal responsibility or obligation to provide future updates. I accept no responsibility, or assume any liability, whatsoever, for any direct, indirect or consequential loss arising from the use of the information. The information contained in a technical report, commentary, interview, presentation, this website, and other content is subject to change without notice, may become outdated, and will not be updated. A technical report, commentary, interview, presentation, this website, and other content reflect my personal opinions and views and nothing more. All content of is subject to international copyright protection and no part or portion of this website, technical report, commentary, interview, presentation, and other content may be altered, reproduced, copied, emailed, faxed, or distributed in any form without the express written consent of Michael S. (Mickey) Fulp, Mercenary Geologist.

Copyright © 2013 Mercenary Geologist. All Rights Reserved.

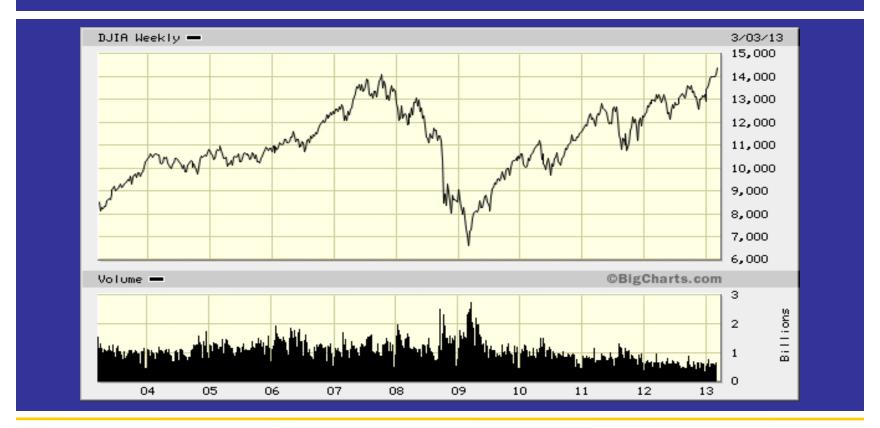


Equity Markets, Commodities, & Mining Investment

Mines & Money, Hong Kong March 2013



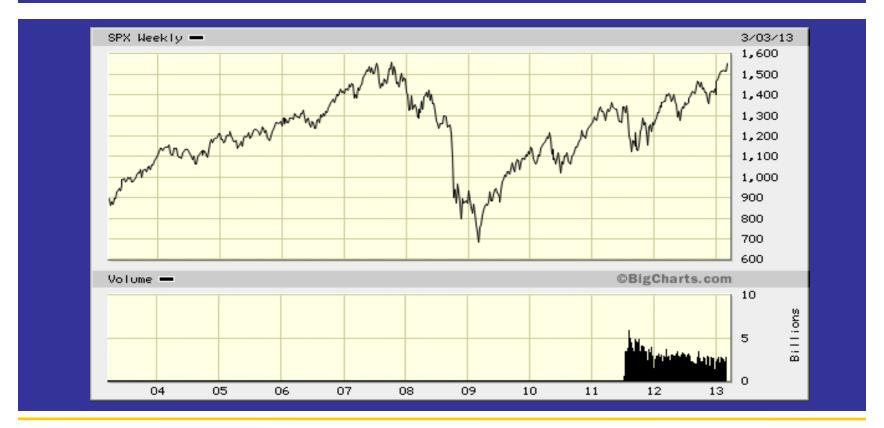
10 - Year Dow Jones Industrial Average



Michael S. (Mickey) Fulp, M.Sc., C.P.G.



10 -Yr S & P 500



Michael S. (Mickey) Fulp, M.Sc., C.P.G.

www.MercenaryGeologist.com

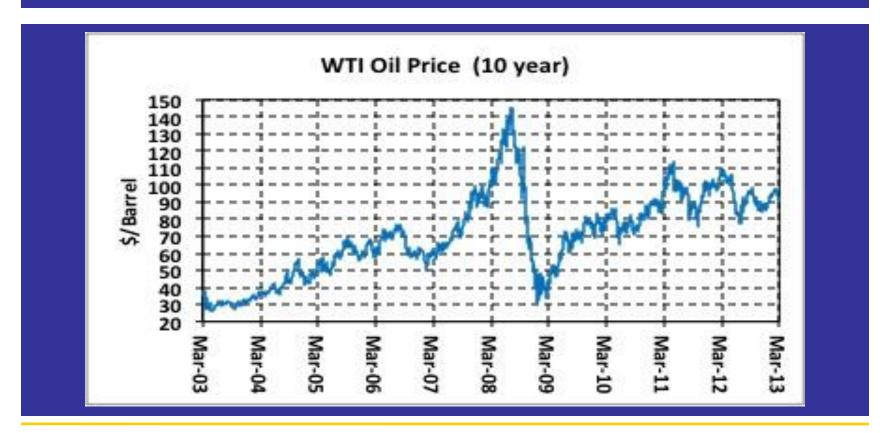


10 Yr US Housing Starts





10 Yr Oil Price



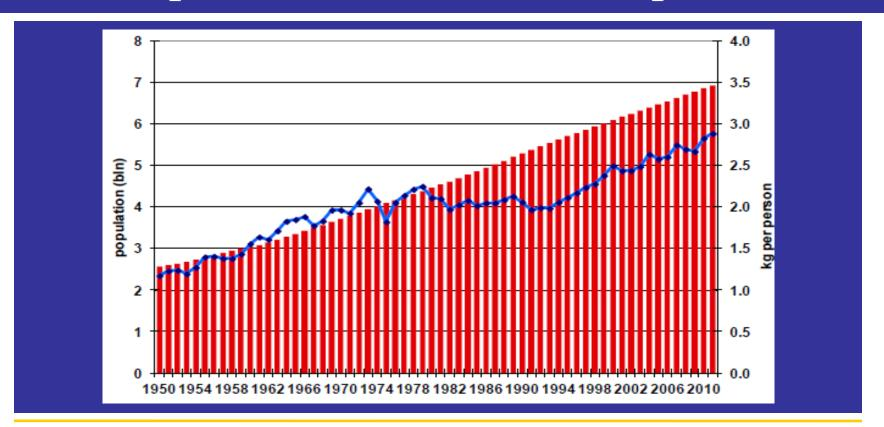


10 - Yr Spot Copper Price






World Population & Cu Consumption (ICSG)





New Copper Required Per Year



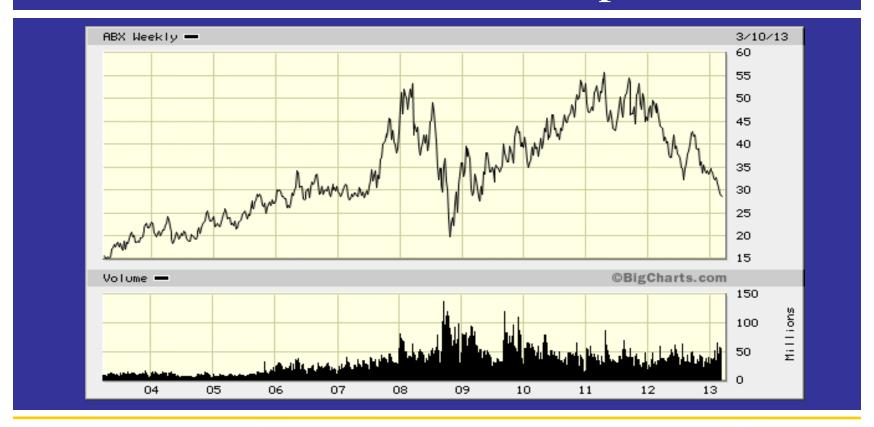


10 Yr Gold Price





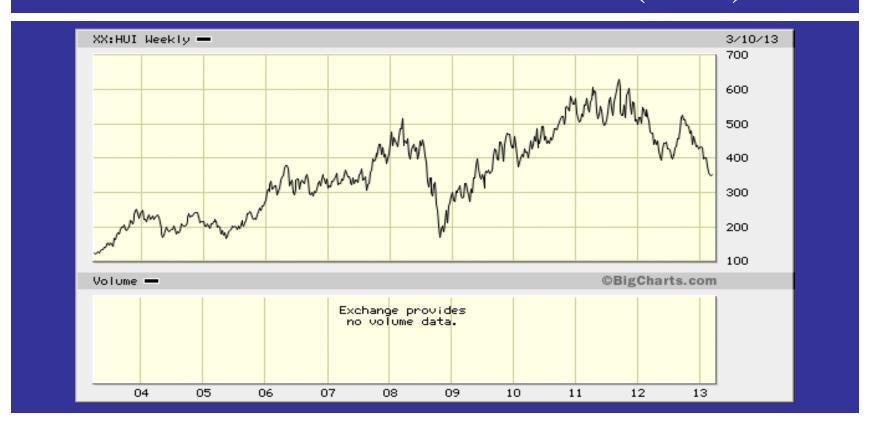
10 Yr Barrick Gold Corp (ABX)



Michael S. (Mickey) Fulp, M.Sc., C.P.G.

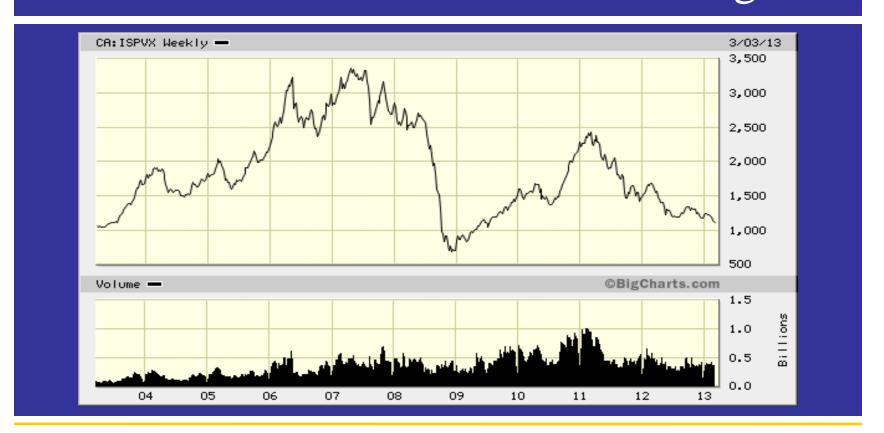


10 Yr Gold Stock Index (HUI)





10 Yr Toronto Venture Exchange



Michael S. (Mickey) Fulp, M.Sc., C.P.G.



Evaluating Junior Resource Companies

- Share Structure
- People
- Projects
- Cash on Hand or Ability to Raise Capital



Share Structure

- Tightly Held Shares Out & Fully Diluted
- Management, Insiders, Family and Friends
- Institutional Funds?
- Public Stock Float



People

- Technical Expertise at the Top
- Experience in Junior Resource Sector
- Success or Failure?
- Compensation (No Lifestyle Companies)



Projects

- Short Lead Time to Development
- Low Capital Expenditures
- Low Cost Producers
- Multiple Exit Strategies



What Makes a Good Mine?

Boom & Bust Commodity Cycles

- Timing of Development & Production
- Low Capital Expenditure / Unit of Metal
- Lowest Quartile of Operating Cost Curve



Projects That Make Good Mines

- OP/Heap Leach Oxide Au Deposits
- ISR or OP/Heap Leach Cu Deposits
- ISR or OP/Heap Leach U Deposits



Exploration & Mining Investment

Traditional Sources

- Equity
- Bank Debt
- Institutional Funds
- Government Subsidies



Exploration & Mining Investment

Non - Traditional Sources

- Private and / or Sovereign Funds
- Off Take Contracts (Traders, Consumers)
- Royalty and Metal Streams



Metals Market Fundamentals

- BIICs (Brazil, India, Indonesia, China)
- Supply Shortfalls with Average Y/Y Growth
- Deposits Tougher to Find / Mines Tougher to Develop
- Geopolitics: Corrupt & Unstable Governments
- Environmental / Aboriginal Opposition Worldwide
- Exploration, Production, Development 10-15 Yrs



Do Your Due Diligence

- Every Good Geologist Knows that Grade is King
- Most Junior Companies Mine the Stock Market
- "A Mine is a Hole in the Ground with a Liar Beside It"
- Why Speculate in Such High Risk Stocks?




Forbes Global 2000 Gold Companies

April-12	Company	Rank	Country	Revenue	Profit	Assets	Market Cap
1	Barrick Gold	225	Canada	14.3	4.5	48.9	44.0
2	Goldcorp	507	Canada	5.4	1.9	29.4	35.7
3	Newmont Mining	639	USA	10.4	0.4	27.5	26.6
4	Newcrest Mining	735	Australia	4.4	1.0	18.3	24.5
5	Anglogold Ashanti	794	S. Africa	5.9	1.3	10.7	14.7
6	Gold Fields	968	S. Africa	5.2	0.9	10.3	10.2
7	Yamana Gold	1219	Canada	2.2	0.5	10.8	11.6
8	Buenaventura	1276	Peru	1.5	0.9	3.8	10.7
9	Kinross Gold	1384	Canada	3.9	2.1	16.5	11.4
10	Iamgold	1658	Canada	1.7	0.8	4.4	5.0
11	Eldorado Gold	1758	Canada	1.1	0.3	4.4	9.6



Beware of Frogs Masquerading as Princes





Monday Morning Musings from Mickey the Mercenary Geologist





Michael S. (Mickey) Fulp Contact@MercenaryGeologist.com

www.MercenaryGeologist.com www.MercenaryGeologist.asia MercenaryGeologist.FM Twitter: @mercenarygeo